

PROFESSIONAL LED INDICATORS Ø8.1mm Mounting



698 SERIES

PACK QUANTITY = 10 PIECES

FEATURES

- Each product will operate over a wide voltage input range
- Black anodised aluminium housing
- Full internal potting to resist shock and vibration
- Sealed to IP67
- True Bi-polar product for low voltage DC applications
- Other voltages including DC options available in this range

SPECIFICATIONS

Ordering Information & Typical Technical Characteristics (Ta = 25°C)

Mean Time Between Failure = 100,000 Hours. Luminous intensity figures refer to the unmodified discrete LED.

PART NUMBER	COLOUR		LENS	VOLTAGE AC/DC Vopr	CURRENT DC (mA) lopr	LUMINOUS INTENSITY Iv@20mA (mcd)	WAVE LENGTH λp (nm)	OPERATING TEMP Topr	STORAGE TEMP Tstg	RoHS
	HIGH INTENSITY								2002/95/60	
698-501-63	Red	0	Flat Diffused	12-28	6-16	11000	643	-40 ~ +95^	-40 ~ +100	Yes
698-521-63	Yellow		Flat Diffused	12-28	6-16	16000	591	-40 ~ +95^	-40 ~ +100	Yes
698-532-63	Green		Flat Diffused	12-28	6-16	23000	527	-40 ~ +95^	-40 ~ +100	Yes
698-930-63	Blue		Flat Diffused	12-28	6-16	7000	470	-40 ~ +95^	-40 ~ +100	Yes
698-997-63	Cool White		Flat Diffused	12-28	6-16	14000	*see below	-40 ~ +95^	-40 ~ +100	Yes
698-501-75	Red		Flat Diffused	110Vac	6	11000	643	-40 ~ +95^	-40 ~ +100	Yes
698-521-75	Yellow		Flat Diffused	110Vac	6	16000	591	-40 ~ +95^	-40 ~ +100	Yes
698-532-75	Green		Flat Diffused	110Vac	6	23000	527	-40 ~ +95^	-40 ~ +100	Yes
698-930-75	Blue	0	Flat Diffused	110Vac	6	7000	470	-40 ~ +95^	-40 ~ +100	Yes
698-997-75	Cool White		Flat Diffused	110Vac	6	14000	*see below	-40 ~ +95^	-40 ~ +100	Yes
UNITS				Vac/Vdc	mA	mcd	nm	°C	°C	

^{^ =} Products must be derated according to the derating information. Each derating graph refers to specific LEDs. Refer to page 3.

997F-C	*Typical emission colour cool white						
х	0.245	0.361	0.356	0.264			
у	0.229	0.385	0.351	0.220			

Intensities (Iv) and colour shades of white (x,y co-ordinates) may vary between LEDs within a batch.

How to Order:

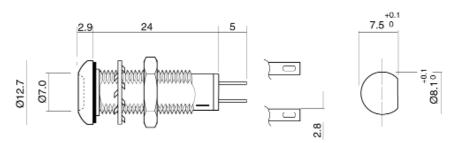
website: www.marl.co.uk • email: sales@marl.co.uk •

• Telephone +44 (0)1229 582430 • Fax: +44 (0)1229 585155

The information contained in this datasheet does not constitute part of any order or contract and should not be regarded as a representation relating to either products or service. Marl International reserve the right to alter without notice the specification or any conditions of supply for products or service.



698 Series



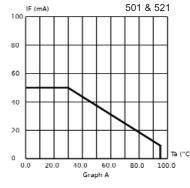
Mounting Hole

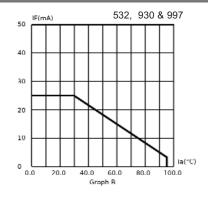
Dimensions in mm (Typical) Not to scale Mounting hole to be clean and burr free

	MATERIALS	PUSH-ON CONNECTORS			
Body Aluminium grade 6063 black anodised					
Nut	Stainless Steel grade 303				
Panel Seal	Viton	14.5			
Termination	Copper with silver flash finish	N KITS AS			
Lock Washer	Zinc plated steel	* _ .=			
Fresnel lens	Polycarbonate				
Encapsulation	PC5430				
Header	Nylon6 A82	925-000-00 is brass tin plated. For use with 698 series lamps. Dimensions in mm (Typical) Not to scale			

	TECHNICAL CHARACTERISTICS							
SERIES	SERIES MAXIMUM PANEL POWER CUTOUT DISSIPATION		NUT MOUNTING TORQUE	MINIMUM MOUNTING CENTRES	MIN/MAX. PANEL THICKNESS			
698	825	8.1	0.65	x,y=14.5	1.5-13.0			
	mW	mm	Nm	mm	mm			

DERATING INFORMATION





How to Order:

website: www.marl.co.uk • email: sales@marl.co.uk •

• Telephone +44 (0)1229 582430 • Fax: +44 (0)1229 585155

The information contained in this datasheet does not constitute part of any order or contract and should not be regarded as a representation relating to either products or service. Marl International reserve the right to alter without notice the specification or any conditions of supply for products or service.

